

## ST.FRANCIS Medical Equipment Co., Ltd.

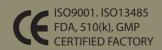


P.O. Box: 129 Shien Chung, 24299 Taipei Shien, Taiwan. Office: 4F-3, No.20, Lane 609,Sec.5, Chung shien Rd., Sanchung City, 24159 Taipei Shien, Taiwan.Tel: 886-2-22782889.22783509.22781618Fax: 886-2-22783497.22782799E-mail: sthong@ms18.hinet.netwww.st-francis.com.tw

The specification & design to change without notice.

## FULLY ELECTRIC UNIVERSAL OPERATING TABLE

ST.FRANCIS





Fully electric operating table use for general surgery as Gynecolcogy, Urology operation, Nephrectomy surgery and Neurosurgery procedures... is designed for your best surgeon team's requirement. The kidney elevator can be lifted An extra powered upper back section to meet the requirement up to 16 cm by crank handle of chest position. (optional accessories OT-1740) Wireless remote controller ST.FRANCIS (optional accessories OT-1832) Coiled remote hand controller with precisely designed program provides versatile table top movement safety and precisely patient position. The waterproof foot pedal controller Ups powered supply rechargeable 4 electro-hydraulic floor locking offer table top movements as Height battery system has sufficient supporters with auto-balance up/down, Back section up/down, Trendelenburg/Reverse trend and Lateral tilt left/right. capacity for approx 100 system keep the table stable. operations. (optional accessories OT-1833)

01

The electric leg plate bend adjust by hand controller.

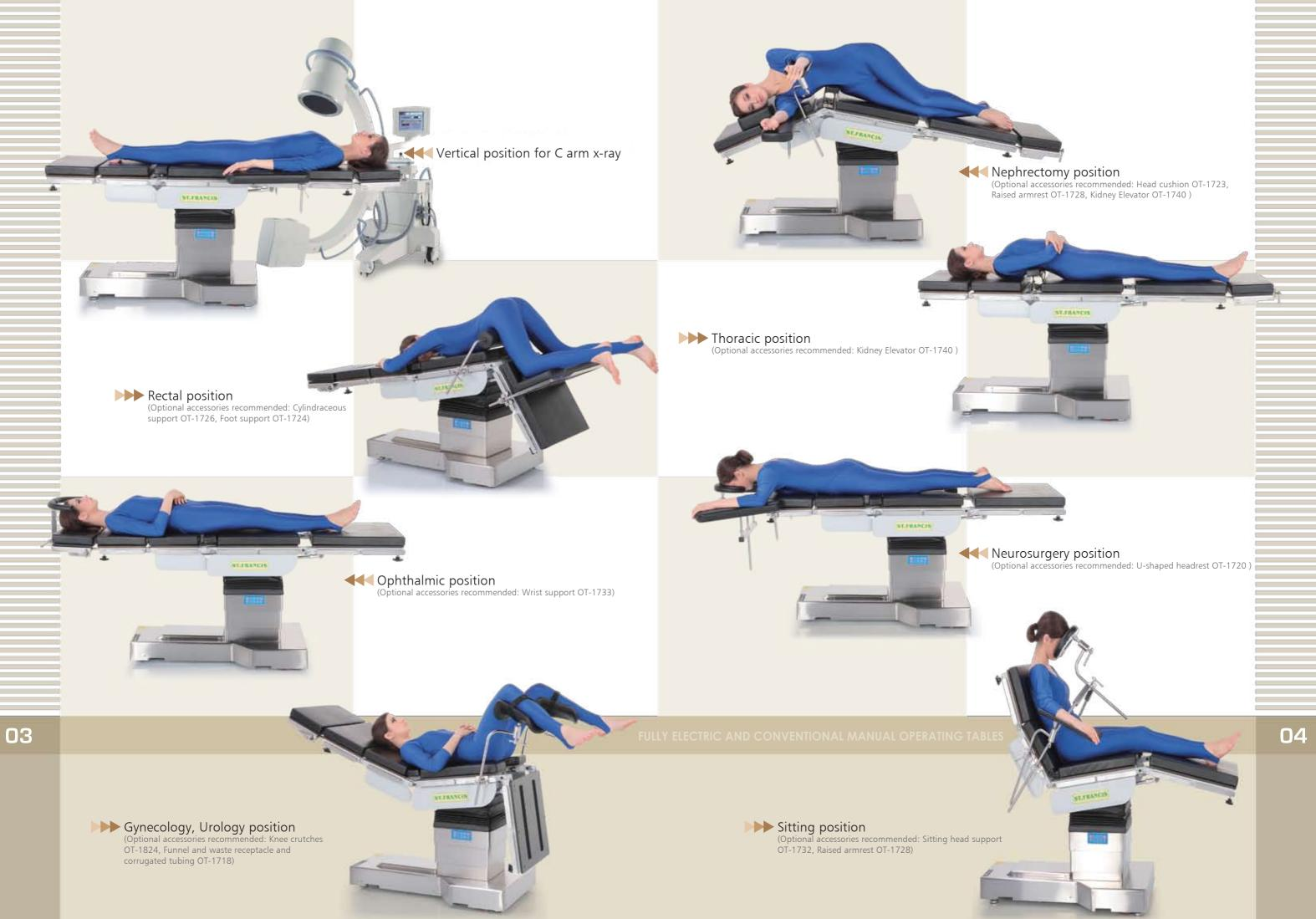


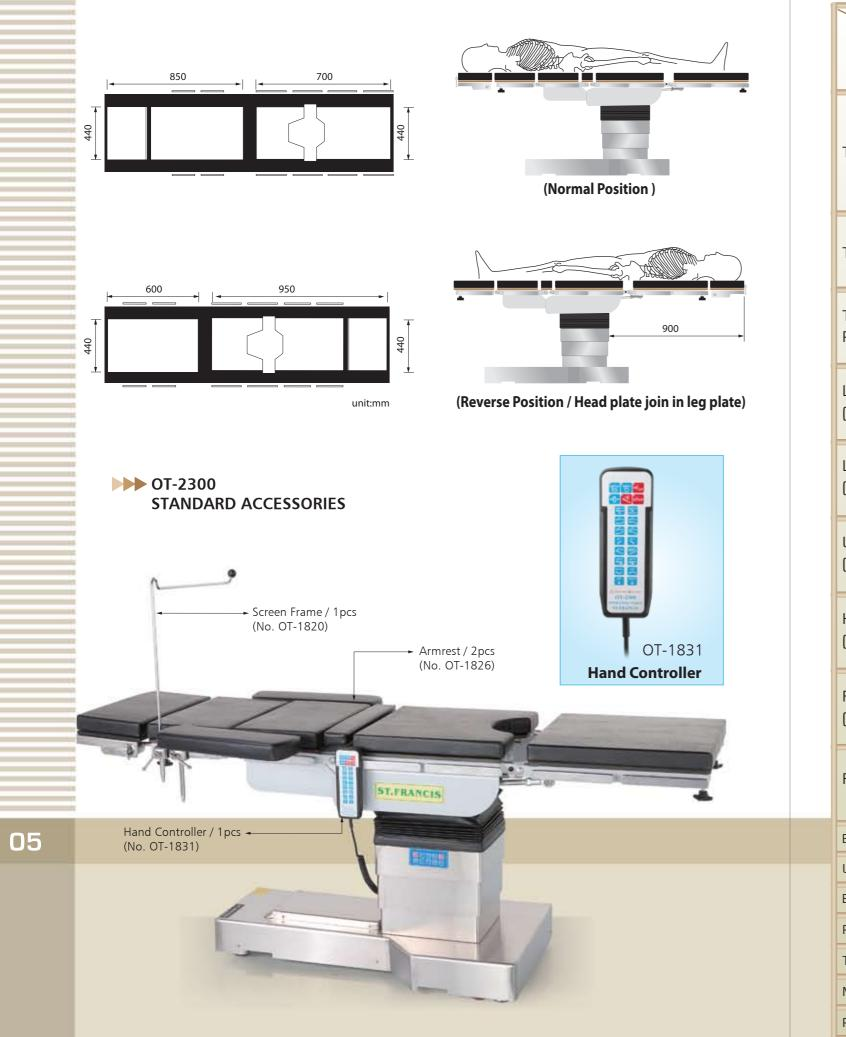
Emergency override panel: An independent control panel with fail-safe system offers override function if remote control hand box is not available.

## www.st-francis.com.tw

02

The T-shaped base lends the table excellent stability and provides easy access for surgical team.





Model Number	0
Descriptions	U
Table Dimension/mm	
Table Top Elevation	
Trendelenburg/ Reverse Trend	27°
Lateral Tilt (Left/Right)	270
Lower Back Section (Up/Down)	80°
Upper Back Section (Up/Down)	40°
Head Section (Up/Down)	25°
Footplate (Up/Down)	0°
Flex/Reverse Flex	205°
Emergency Override Panel	Standa
Ups Battery Device	Standa
Elec. AC Input	110V ~ 1
Remote Controller Power	
Table Weight (Approx)	
Mattress Thick	
Patient Weight Capacity	

